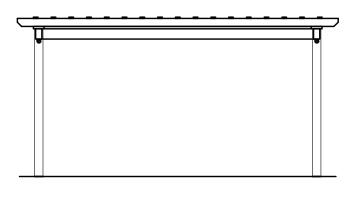
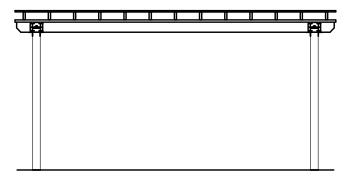
JOB NUMBER: E218-23 PAGE: 1 of 4 PROJECT: STANDARD PLANS FOR 16'x16' HOLLANDER VINYL PERGOLA

This drawing is the property of Country Lane Woodworking, LLC, provided by Timber Tech Engineering, Inc. and reproduction, alteration or use of this drawing without the written consent of Country Lane Woodworking, LLC is prohibited. Drawings shall not be scaled to obtain dimensions. The contractors and builders involved on this project shall verify all dimensions and conditions before starting work and any discrepancy shall be reported to the engineer in writing before starting work.



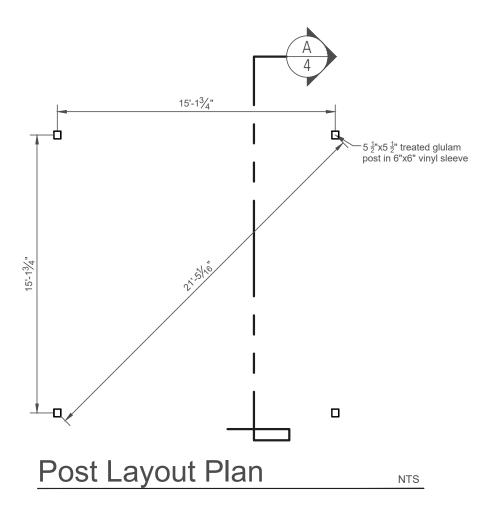
**End Elevation** 

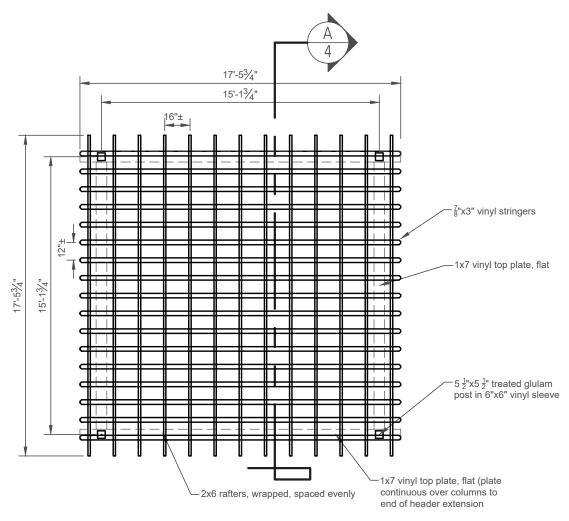
NTS



Side Elevation

NTS





**Roof Framing Plan** 

JOB NUMBER: E218-23 This drawing is the property of Country Lane Woodworking, LLC, provided by Timber Tech Engineering, Inc. and reproduction, alteration or use of this drawing without the PROJECT: STANDARD PLANS FOR 16'x16' written consent of Country Lane Woodworking, LLC is prohibited. Drawings shall not be scaled to obtain dimensions. The contractors and builders involved on this project PAGE: 4 of 4 HOLLANDER VINYL PERGOLA shall verify all dimensions and conditions before starting work and any discrepancy shall be reported to the engineer in writing before starting work. -7/8"x3" vinyl stringer -2x6 rafters, wrapped 17'-5<sup>3</sup>/<sub>4</sub>" -(2) 2x8 header (headers -(2) 2x8 vinyl header must be  $1\frac{1}{2}$ "x7 $\frac{1}{4}$ " actual size, do not plane), wrapped  $^{-5\frac{1}{2}}$ "x5 $\frac{1}{2}$ " treated glulam post in 6"x6" vinyl sleeve 8'-0" 15'-1<sup>3</sup>/<sub>4</sub>" Cross Section A/4 NTS